# Referral-Embedded Provision Point Mechanisms for Crowdfunding of Public Projects

Praphul Chandra
Indian Institute of Science
Bangalore
India
praphulcs@gmail.com

Sujit Gujar
International Institute of Information
Technology, Hyderabad
India
sujit.gujar@iiit.ac.in

Yadati Narahari Indian Institute of Science Bangalore India hari@csa.iisc.ernet.in

# **ABSTRACT**

Civic Crowdfunding is emerging as a popular means to mobilize funding from citizens for public projects. A popular mechanism deployed on civic crowdfunding platforms is the provision point mechanism, wherein, the total contributions must reach a predetermined threshold in order for the project to be provisioned (undertaken). Such a mechanism has multiple equilibria but unfortunately, in many of these, the project may not be funded even if it is highly valued among agents. Recent work has proposed mechanisms with refund bonuses where the project gets funded in equilibrium if its net value is higher than a threshold among the agents who are aware of the crowdfunding effort. In this paper, we go one significant step further: we formalize the notion of social desirability of a public project and propose mechanisms which use the idea of referrals to expand the pool of participants and achieve an equilibrium in which the project gets funded if its net value exceeds a threshold among all the agents who value the project. A key challenge in introducing referrals in civic crowdfunding settings is to ensure that incentivizing referrals does not dis-incentivize contributions. A referral mechanism introduced in conjunction with a civic crowdfunding mechanism must ensure that the project gets funded at equilibrium. We propose a class of mechanisms that achieve these and we call this new class of mechanisms Referral-Embedded Provision Point Mechanisms (REPPM). In REPPM, by referring others to contribute, an agent can reduce his/her equilibrium contribution, but only up to a bound such that the project is funded at equilibrium. We propose two variants of REPPM and both these mechanisms have the remarkable property that, at equilibrium, referral bonuses are offered but there is no need for actual payment of these bonuses. REPPM can increase in the number of projects that are funded on civic crowdfunding platforms.

#### 1. INTRODUCTION

Civic crowdfunding platforms like Spacehive [1], Citizinvestor [11] and Neighbourly [22] etc., aim to generate funding for public and community projects from citizens. In the United Kingdom, Spacehive has generated £5 million for over 150 projects from citizen contributions across 68 cities. The process followed on civic crowdfunding platforms is:

Appears in: Proc. of the 16th International Conference on Autonomous Agents and Multiagent Systems (AAMAS 2017), S. Das, E. Durfee, K. Larson, M. Winikoff (eds.), May 8–12, 2017, São Paulo, Brazil.
Copyright © 2017, International Foundation for Autonomous Agents and Multiagent Systems (www.ifaamas.org). All rights reserved.

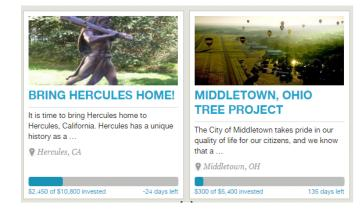


Figure 1: Projects on a civic crowdfunding platform.

- 1. Requester posts a public project proposal: A requester, seeking crowdfunding for a public project, posts a proposal. The proposal specifies a target amount of funds to be raised for the project to be provisioned: the target amount is known as the provision point. The requester also specifies a deadline by which the funds need to be raised.
- 2. Agents arrive: Agents arrive over time to view the project and observe (a) the target amount, (b) the amount pending to be funded, and (c) the deadline.
- 3. Agents contribute: An agent may contribute any amount to the project.
- 4. Requester provisions or refunds: If the funding target is achieved by the deadline, the requester provisions the project; otherwise, the contributions of all agents are refunded.

We refer to this as the Provision Point Baseline (PPB) mechanism. The class of *Provision Point Mechanisms* (PPM) we consider share the following characteristics: (i) if the provision point is reached, the contributions are collected and the project is provisioned and (ii) if provision point is not reached, the project is not provisioned and the contributions are refunded; in addition, a bonus may be paid to agents. For a *simultaneous move* setting, where agents must decide their contributions without information about the contributions of other agents, the *Provision Point Mechanism with Refund Bonus* (PPR) [26] incentivizes contributions by offering a refund bonus. For a *sequential move* setting, where

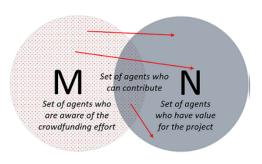


Figure 2: Referrals can expand the set of agents who can contribute.

an agent observes the contributions of agents who arrived before him, the *Provision Point Mechanism with Securities* (PPS) [8], incentivizes contributions by offering a refund bonus. Both these mechanisms achieve an equilibrium (Nash and sub game perfect respectively) at which the public project is funded.

# 2. PROBLEM, RELATED WORK, AND CONTRIBUTIONS

#### 2.1 Problem Formulation

Civic crowdfunding has had mixed results with only 44% of posted projects getting funded[1]. An important question is to understand why a project does not get funded. There are at least three distinct challenges:

- 1. Problem-1: the project is not valued enough in the agent population it is purported to benefit.
- 2. PROBLEM-2: the project is valued enough by the agents but not all the agents who value it were aware of the crowdfunding effort.
- 3. Problem-3: the project is valued enough by the agents, all the agents were aware of the crowdfunding effort, but some agents chose to free ride on the contributions of others.

On civic crowdfunding platforms, PROBLEM-3 may be attributed to the use of PPB mechanism which has been shown to have multiple equilibria, in many of which the project is not funded [6, 7, 24]. To address Problem-3, Zubrickas et.al [26] and Chandra et.al. [8] propose PPR and PPS respectively. Our current work is motivated by Problem-2 on crowdfunding platforms, where, a subtle yet critical distinction must be made between the set of agents who value the public project (N) and the set of agents who are aware of the crowdfunding effort (M). The set of agents who can contribute is  $M \cap N$  (Figure 1(b)). To solve Problem-2, one approach is to use a referral mechanism to incentivize agents who are aware of the crowdfunding effort to refer others who might value the project. With agents in a social network, referral mechanisms can expand the pool of participants, thus increasing the funds created through crowdfunding.

The problem of designing referral mechanisms for civic crowdfunding is non-trivial because incentivizing referrals

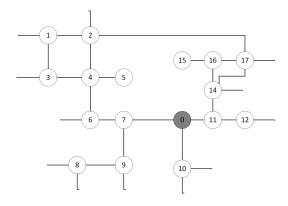


Figure 3: Introducing referrals can disincentivize contributions

may in fact dis-incentivize contributions towards the public project. Consider, for example, Figure 3, where agent 0 refers to the requester who posted the public project. Agents 10, 11, 7 constitute the set M: agents who are aware of the project. With the introduction of incentives for referrals, these agents may choose to refer other agents and rely on their contributions for the project to get funded rather than contribute themselves. If the referral mechanism is not well-designed, all agents may act in this fashion and the project may not get funded at equilibrium. Thus, a key challenge in introducing a referral mechanism in provision point mechanisms is to ensure that agents do not freeride and the project gets funded at equilibrium. In fact, the benefit of introducing referrals should be quantified in terms of the projects that are funded (at equilibrium) with referrals as compared to the projects which are funded (at equilibrium) without referrals. Thus, designing mechanisms which address Problem-2 and Problem-3 together is nontrivial. A second challenge is that, since the project is public (non-excludable, non-rival), no agent may be willing to pay a referral bonus: this is a key difference with other referral mechanisms in the literature where there exists a center (henceforth, sponsor) who benefits from the referrals.

#### 2.2 Related Work in Referral Mechanisms

Referral mechanisms have been used in a wide variety of settings like the red balloon challenge [21, 23], viral marketing [2, 5, 9, 13, 14, 18], and query propagation in social networks [12, 17]. In these referral mechanisms, a sponsor incentivizes agents to refer other agents - either to maximize the spread of information in the network (e.g. viral marketing) or find an (a set of) agent(s) to achieve an objective (e.g. red balloon, query propagation). Our approach of embedding referral mechanisms in provision point mechanisms differs from existing referral mechanisms in two key ways: (i) in civic crowdfunding, since the project is public (non-excludable), it is not apriori clear who will be willing to payout a referral bonus so that the public project gets funded and (ii) unlike traditional referral mechanisms where the referral bonus must be *lower* bounded to ensure that an agent has enough incentive to overcome the cost of referring, in civic crowdfunding, an agent's referral bonus must be upper bounded to ensure that it does not dis-incentivize agents contribution towards the public project. We address these challenges in this work.

Symbol	Definition	
T	Time at which fund collection concludes	
t	Epoch of time in the interval $[0,T]$	
$h^0$	Target amount (provision point)	
$h^t$	Amount that remains to be funded at $t$ ;	
$i \in \{0, 1, \ldots\}$	Agent id; $i = 0$ refers to the requester	
$a_i \in [0, T]$	Time at which agent $i$ arrives	
$\theta_i \in \mathbb{R}_+$	Agent i's value for the project	
$x_i \in \mathbb{R}_+$	Agent i's contribution to the project	
$t_i \in [a_i, T]$	Time at which agent $i$ contributes	
$N_i$	Neighbors of agent $i$ in the social network	
$M_i$	Set of contributors referred to by $agenti$	
$\psi_i$	Strategy of agent i	
$\vartheta_N \in \mathbb{R}_+$	Net value for project among agent set $N$	
$\chi \in \mathbb{R}_+$	Net contribution for the project	

Table 1: Key notation

#### 2.3 Notation

Let N be the set of agents who value a given public project and let M be the set of agents who are aware of the crowdfunding effort. Hence the set of agents who can contribute funds to the project is  $M \cap N$  (See Figure 1(b)). The value that agent i derives from the public project getting provisioned is  $\theta_i$  and the net value for the project among agents who can contribute is  $\vartheta_{M\cap N} = \sum_{i=1}^{|M\cap N|} \theta_i$ . Let  $h^0$  be the target amount that needs to be collected for the project to be provisioned. Agent-i's contribution is  $x_i \in [0, h^0]$  and the net contribution is  $\chi = \sum_{i=1}^{|M\cap N|} x_i$ . The vector of contributions is  $\mathbf{x} = (x_1, ..., x_{|M\cap N|}) \in \mathbb{R}_+^{|M\cap N|}$ . We use the subscript -i to represent all agents other than agent i, for example,  $\mathbf{x}_{-i}$  refers to the vector of contributions of all agents except i. Agent i may refer  $M_i \subseteq N_i$  other agents, where  $N_i$  is set of his neighbors in the social network.

# Extended notation for sequential setting

In a sequential setting, at t=0, the requester posts a proposal for funding a public project. This includes the target amount of funds  $h^0$  (the provision point) and a deadline T till which agents may contribute to the project.  $h^t$  refers to the target amount that remains to be collected at time t. Agent-i arrives at time  $a_i \in [0, T]$  and observes the funds that have been collected so far  $(h^0 - h^{a_i})$ . Agent i may decide to contribute funds  $x_i \in [0, h^{a_i}]$  at any time  $t_i \in [a_i, T]$ . Thus, in the sequential setting, agent i's strategy,  $\psi_i$ , consists of his contribution  $(x_i)$ , his time of contribution  $(t_i)$  and the set of agents he refers  $(M_i)$  and his utility is  $u_i(\psi; \theta_i)$ . Table 1 summarizes key notation.

#### 2.4 Related Work in Crowdfunding

There is significant literature on the design of mechanisms for the private provisioning of public projects [6, 7, 8, 10, 15, 24, 25, 26]. Morgan et. al. [20] study the use of state lotteries to incentivize contributions to public projects, wherein, a higher contribution leads to a higher likelihood of winning: the game induced attains a unique equilibrium. Marx et. al. [19] consider a setting where agents make contributions in a round-robin fashion and prove the existence of an equilibrium where an agent contributes if and only if others make their equilibrium contributions. Our work is most closely related to the PPR [26] and PPS [8] mechanisms.

In the class of Provision Point Mechanisms (PPM), an agent's utility can be stated as follows:

**Definition 1.** (Un)Funded Utility: In the class of provision point mechanisms, the (un)funded utility of agent-i is his utility if the target amount is (not) collected and the public project is (not) provisioned.

In the provision point mechanisms we consider, an agent's funded utility is always  $(\theta_i - x_i)$  but mechanisms differ in the unfunded utility. We let  $\mathcal{I}_X$  be an indicator random variable which takes the value 1 if X is true and 0 otherwise.

#### 2.4.1 Provision Point Baseline (PPB) Mechanism

In PPB, an agent's strategy space consists only of contribution to be made, hence  $\psi_i = x_i \quad \forall i$ . His unfunded utility is zero<sup>1</sup> and hence his utility is:

$$u_i(\mathbf{x}; \theta_i) = \mathcal{I}_{\gamma > h^0} \times (\theta_i - x_i) + \mathcal{I}_{\gamma < h^0} \times 0$$
 (1)

PPB has been shown to have multiple equilibria, many of which are inefficient [6]: a result which has been verified empirically too [16].

# 2.4.2 Provision Point Mechanism with Refund (PPR)

The PPR mechanism is designed for simultaneous move setting where agents contribute without knowledge of the other agents' contributions. In PPR [26], if the funding target is not achieved, the contributions are refunded and an additional refund bonus is paid to the agents who volunteered to contribute. The refund bonus is  $\frac{x_i}{\chi}B \ \forall i$  where B>0 is the refund budget specified at the beginning and is common knowledge among all agents. An agent's strategy space in PPR consists only of his contribution, hence  $\psi_i=x_i \quad \forall i$  and his utility is:

$$u_i(\mathbf{x}; \theta_i) = \mathcal{I}_{\chi \ge h^0} \times (\theta_i - x_i) + \mathcal{I}_{\chi < h^0} \times \left(\frac{x_i}{\chi}B\right)$$
 (2)

The set of Pure Strategy Nash equilibria with PPR is characterized as follows:

**Theorem 1.** [26] Let  $\vartheta_{M\cap N} > h^0$  and B > 0. In PPR, the set of PSNE are  $\{(x_i^*): x_i^* \leq \frac{h^0}{B+h^0}\theta_i \forall i; \chi = h^0\}$  if  $B \leq \vartheta_{M\cap N} - h^0$ . Otherwise the set of PSNE is empty.

#### 2.4.3 Provision Point Mechanism with Securities (PPS)

In a sequential setting where agents arrive over time and can observe the contributions collected thus far (e.g. civic crowdfunding platforms), the PPS mechanism is better suited. In PPS [8], if the funding target is not achieved by the deadline T, the contributions are refunded and an additional refund bonus is paid to agents who volunteered to contribute. The refund bonus is designed so that early contributions are incentivized. PPS uses a complex prediction market [3] to determine the refund bonus with the key idea being that contributors actually buy contingent securities  $(r_i^{t_i})$  each of which pay a unit amount if the project is not funded. An agent's strategy space in PPS consists of the quantum and timing of his contribution, hence  $\psi_i = (x_i, t_i) \quad \forall i$ . Thus, his utility is given as:

$$u_i(\psi;\theta_i) = \mathcal{I}_{\chi \ge h^0}(\theta_i - x_i) + \mathcal{I}_{\chi < h^0}(r_i^{t_i} - x_i)$$
 (3)

 $^1\mathrm{We}$  keep zero term in the equation to highlight unfunded utility

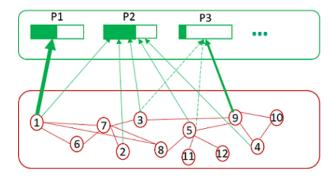


Figure 4: Referral tree for P2 with agent types.

PPS achieves an equilibrium at which the project is funded and thus the refund bonus is not paid out at equilibrium [8].

# 2.5 Our Contributions

This works makes the following contributions

- 1. We propose a novel class of mechanisms, *REPPM* for civic crowdfunding, which incentivize referrals while ensuring that the aggregate contribution of the agents is sufficient to fund the project at equilibrium (Theorem 2, Theorem 3). In REPPM, an agent's equilibrium contribution is proportional to the agent's value for the project, less a referral bonus which depends on the net contributions due to the agent's referrals.
- 2. We instantiate two variants of REPPM: REPP-R and REPP-S corresponding to PPR [26] and PPS [8] respectively. We define the social desirability (Definition 2) of a public project and for both REPP-R and REPP-S, specify which projects get funded in equilibrium in terms of their social desirability.
- 3. We show that if the agent population which will benefit from the project forms a connected graph via social relations, our mechanisms achieve an equilibrium where the project is funded (Theorem 2, Theorem 3).
- 4. To best of our knowledge, our work is the first to design a referral mechanism which *offers* a referral bonus that incentivizes referrals but remarkably *does not have to pay* the referral bonus in equilibrium.

The rest of the paper is organized as follows. In Section 3, we formalize the notion of social desirability, introduce the notion of embedding a referral bonus function in provision point mechanisms and specify the conditions that such a function must satisfy to be used REPPM. In Section 4 and Section 5, we instantiate REPPM corresponding to PPR and PPS and study the impact of doing so on the equilibrium. We conclude in Section 6 with a summary.

# 3. REFERRAL-EMBEDDED PPM

# 3.1 Setup and Information Model

Agents in  $M \cap N$  can be represented as a directed graph with the sponsor as the root. If more than one agent refers the same agent, the earliest referral takes precedence. Agents who contribute without being referred by another agent form the sponsor's single hop neighbors. Thus, the referral graph

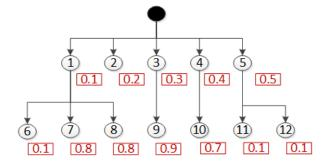


Figure 5: Agent's contributions to projects.

is a tree. Consider, for example, the scenario in Figure 4 where three public projects are requesting funds from 12 agents (|N|=12). An edge from an agent to a project represents that the agent is aware of the effort (visited the project page). The weight of the edge represents an agent's contribution to the project: we use a dotted edge to represent a contribution of value zero. For P2,  $M=\{1,2,3,4,5\}$  are aware of the crowdfunding effort and have contributed; if agents  $\{1,3,4,5\}$  refer their neighbors, we get the referral tree of Figure 5.

# 3.2 Assumptions

We make the following assumptions. Assumption-1: Agents have quasi-linear utility [6, 8, 26]. Assumption-2: Apart from knowing the history of contributions, agents do not have any information about the valuations of the other agents nor do they have any bias to believe whether the project will get funded or not [8, 26]. Assumption-3: The set of agents who have a non-zero value for the project (N) forms a connected graph and the number of agents who arrive directly on the platform is at least two ( $|N_0| \ge 2$ ). Assumption-4: In a sequential setting, agents contribute only once to the project (agents typically visit the project website once and contribute if the project has value to them). Our mechanisms ensure that agents have no advantage in delaying or splitting up their contributions. Assumption-5: An agent's value for the public project  $(\theta_i)$  is his private information and T,  $h^t$  are common knowledge.

# 3.3 Design of REPPM

In REPPM, the project is provisioned only if the collected funds reach the provision point. If the provision point is not reached, contributions are refunded and an additional bonus is paid to agents who volunteered to contribute. This bonus consists of two parts (i) a refund bonus and (ii) a referral bonus. The refund bonus is calculated using the underlying provision point mechanism while the referral bonus is calculated using a Referral Bonus Function (RBF). The key intuition is to embed a RBF in a provision point mechanism such that it impacts only the unfunded utility of agents: since the unfunded utility is realized only if the project is not funded, the referral bonus is paid out only if the project is not provisioned. Thus, REPPM is a two pronged approach:

- 1. Design a referral mechanism where a referral bonus is offered but is not paid out if the project is funded.
- 2. Embed the referral mechanisms in provision point mechanism so that the project is funded at equilibrium.

#### Advantage of REPPM

To quantify the advantage of REPPM, we first formalize the notion of social desirability:

**Definition 2.**  $(N,\tau)$  Socially Desirable: A public project is said to be  $(N,\tau)$  socially desirable if the net value of the project among agents in the set N is greater than  $\tau$ , that is,  $\vartheta_N = \sum_{i=1}^n \theta_i > \tau$ .

In Figure 4(b), if the cost of P2 were 2, then the project is not socially desirable without referrals but is socially desirable with referrals. PPR [26] ensures that the project gets funded at equilibrium if it is  $(M \cap N, h^0)$  socially desirable. In a sequential setting, PPS [8] ensures that the project gets funded at equilibrium if it is  $(M \cap N, C_0^{-1}(h^0 + C_0(0)))$  socially desirable². Thus, in both PPR and PPS mechanisms, the social desirability condition is based on  $M \cap N$ . We design mechanisms that are  $(N, \tau)$  socially desirable rather than  $(M \cap N, \tau')$  socially desirable. We show that this can be achieved if the RBF satisfies the following:

- 1. RBF-CONDITION-1 (CONTINUOUS AND DIFFERENTIABLE) This condition requires that the gradient of the RBF  $(\frac{ds}{dR})$  is well defined everywhere so that the marginal increase in referral bonus due to increase referred contribution is well defined.
- 2. RBF-CONDITION-2 (MONOTONICALLY INCREASING) This condition requires that the gradient of the RBF is positive  $(s'(R) = \frac{ds}{dR} > 0 \quad \forall R \in \mathbb{R}_+)$  so that an agent has an incentive to refer all agents in his network.
- 3. RBF-CONDITION-3 (BOUNDED LOSS) This condition requires that the referral bonus is upper bounded  $(s(R) < \sigma \quad \forall R \in \mathbb{R}_+)$  so that the loss of the sponsor is upper bounded. To this end, we will required that  $\frac{d^2s}{dR^2} \leq 0 \quad \forall R$ .

Finally, if an agent does not refer, the agent does not get any referral bonus (s(0)=0) so that in the absence of referrals, the mechanism reduces to the underlying provision point mechanism. Though this is not strictly required, it makes the analysis simpler. Some examples of functions that can be used as RBF are  $\tanh(R)$ ,  $\left(\frac{1}{1+\exp(-R)}-0.5\right)$  and  $\frac{2}{\pi}\arctan(R)$ . The choice among these depends on the minimum bonus that needs to be offered to incentivize referrals. We now discuss two instantiations of REPPM.

# 4. REFERRAL EMBEDDED PPR: REPP-R

REPP-R embeds referrals in PPR. In REPP-R, if the provision point is not reached, the contributions are refunded and an additional bonus is paid to agents who volunteered to contribute. This bonus consists of two parts (i) a refund bonus and (ii) a referral bonus. Let  $X_{M_i} = \sum_{j \in M_i} x_j$ . In REPP-R, agent-i's strategy is  $\psi_i = (x_i, t_i, M_i)$  and he has a utility:

$$u_i(\psi;\theta_i) = \mathcal{I}_{\chi \geq h^0}(\theta_i - x_i) + \mathcal{I}_{\chi < h^0}\left(\frac{x_i}{\chi}B + s(X_{M_i})\right)$$

Comparing Equation (4) with Equation (2), we can observe that the unfunded utility in REPP-R contains an additional term which depends on the contributions of agents referred by agent i.

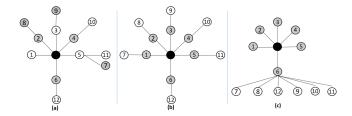


Figure 6: Some Referral Tree Structures in REPP-S

# 4.1 Introducing Referral Bonus in PPR

To understand the impact of introducing referrals in REPP-R, we evaluate the maximum referral bonus that may need to be paid out: this depends on the RBF and the structure of the underlying referral tree. We can show (see Appendix) that the maximum referral bonus needs to be paid out when the provision point  $(h^0)$  is achieved by n=|N| contributions of the smallest possible contribution  $\delta=\frac{h^0}{n}$  and each contributing agent is referred by a chain of d noncontributing agents where d is the diameter of the social network of N agents. The maximum referral bonus paid out is  $nd \times s(\delta) < nd\sigma$ . Figure 6(b) shows such a worst case with d=1 with the sponsor as the root and the shaded nodes indicating agents who did not contribute.

# 4.2 REPP-R Worst Case Analysis

As the number of referrals needed per unit of contribution increases, more referral bonus needs to be paid out. Since the exact amount of referral bonus depends on the referral tree structure, we analyze two possible worst case scenarios under Assumption-3.

Case-1: The provision point  $(h^0)$  is achieved by n contributions of the smallest possible contribution  $\delta = \frac{h^0}{n}$  each all of them referred by a different agent. Figure 6(b) shows such an example where the provision point is met by the contribution of agents in the set  $\{7, 8, 9, 10, 11, 12\}$  each one referred by a different agent. In this example, the contribution is inter-mediated by exactly one referring agent: in general, the path length between a contributor and the sponsor may consist of d unique agents who do not contribute d being the diameter of the underlying social network. The total referral bonus paid out is  $nd \times s(\delta) < nd\sigma$ .

Case-2: The provision point  $(h^0)$  is achieved by n contributions of the smallest possible contribution  $\delta = \frac{h^0}{n}$  each all of them referred by the same agent. Figure 6(c) shows such an example where the provision point is met by the contribution of agents in the set  $\{7,8,9,10,11,12\}$  all of them referred by 6. In this example, the contribution is inter-mediated by exactly one referring agent: in general, the path length between a contributor and the sponsor may consist of d nodes who monopolize the contributions - d being the diameter of the underlying social network. The total referral bonus paid out in this case is  $d \times s(n\delta) < d\sigma$ .

RBF-CONDITION-3 ensures that the RBF is a concave function so that the worst case is Case-1.

# 4.3 Equilibrium Analysis of REPP-R

The REPP-R mechanism induces a game among the agents  $\{1,2,\ldots,n\}$ . With  $\psi_i$ s being agents' strategies and  $u_i$ s as their utilities, for a sequential setting, we define Pure Strategy Nash Equilibrium (PSNE):

<sup>&</sup>lt;sup>2</sup>In Section 5, we will explain the  $C_0$  function in more detail.

**Definition 3.** (Pure Strategy Nash Equilibrium) A strategy profile  $\psi^* = (\psi_1^*, \dots, \psi_n^*)$  is said to be a Pure Strategy Nash Equilibrium (PSNE) if  $\forall i, \forall \theta_i$ 

$$u_i(\psi_i^*, \psi_{-i}^*; \theta_i) \geq u_i(\tilde{\psi}_i, \psi_{-i}^*; \theta_i) \quad \forall \tilde{\psi}_i.$$

We now prove the following theorem under ASSUMPTION-2: agents do not have any information about the valuations of the other agents nor do they have any bias to believe a whether project will be funded at equilibrium or not.

**Theorem 2.** Let s() be a referral bonus function that satisfies RBF-Conditions 1-3. If REPP-R is used for crowdfunding a project with provision point  $h^0$  when  $\sigma < \frac{\vartheta_N - h^0 - B}{nd}$ , the strategies in the set  $\left\{ (\psi_i^* = \{x_i^*, N_i\}) : x_i^* \leq \min\left(0, \frac{\theta_i - \sigma}{1 + \frac{B}{h^0}}\right), \text{ otherwise } x_i^* = 0; \chi = h^0) \right\}$  are Nash equilibria.

*Proof.* First, we claim in Step-0 that it is a (weakly) dominant strategy for all agents to refer so that  $M \cap N = N$ . In Step 1, we show that, at equilibrium,  $\chi = h^0$ . In Step 2, we characterize the equilibria strategy of agent i ( $\psi_i^*$ ). Step 3 proves the upper bound on  $\sigma$ .

Step 0: RBF-Conditions-1,2,3 ensure that every agent has an incentive to refer since an agent's unfunded utility increases monotonically with his referrals:  $s(X_{M_i})$  increases monotonically with  $M_i$  and is independent of his contribution. Thus,  $M \cap N = N$ .

Step 1: If  $\chi > h^0$ , any agent with a positive contribution can gain in utility by marginally decreasing his contribution.  $\chi < h^0$  cannot hold in equilibrium since, in REPP-R the unfunded utility always increases with contribution  $(\frac{x_i}{\chi}B)$ . and  $\vartheta_N > (nd\sigma + h^0 + B) > h^0$  means that there exists at least one agent  $j \in N$  who can increase his (unfunded) utility by contributing more so that he get a higher refund bonus. Thus, in equilibrium  $\chi = h^0$ .

Step 2: Due to Assumption-2, agents do not have any bias in believing whether the project will be funded, other than the contributions. From Step 1, the contributions would be such that the project is funded in equilibrium. Thus, at equilibrium, an agent will contribute such that his funded utility is no less than the highest possible unfunded utility, that is  $\forall i$ :

$$\theta_{i} - x_{i}^{*} \geq \frac{x_{i}^{*}}{h^{0}}B + s(X_{M_{i}}^{*}) \quad \text{or equivalently}$$

$$x_{i}^{*} \leq \left(\frac{\theta_{i} - s(X_{M_{i}}^{*})}{1 + \frac{B}{h^{0}}}\right) \leq \left(\frac{\theta_{i} - \sigma}{1 + \frac{B}{h^{0}}}\right) \quad (5)$$

where the last inequality follows because even if agents are optimistic about referral bonus and go conservative for  $x_i$ ,  $s(X_{M_i}^*) \leq \sigma$  (RBF-Condition-3). Since negative contributions are not allowed, a negative equilibrium contribution means that an agent will refer but not contribute.

Step 3: Summing up  $\left(\theta_i - x_i^* \ge \frac{x_i^*}{h^0}B + s(X_{M_i}^*)\right)$  for all agents and using  $\sum_{i \in N} s(X_{M_i}^*) \le nd\sigma$  (Section 4.1), we require:

$$\vartheta_N - h^0 \ge B + \sum_{i \in N} s(X_{M_i}^*) \quad \Rightarrow \quad \sigma < \frac{\vartheta_N - h^0 - B}{nd}$$

The upper bound<sup>4</sup> on  $\sigma$  has a natural interpretation: if the referral bonus is higher, it reduces the incentives for an agent to contribute to an extent that the project does not get funded at equilibrium. In PPR, the condition for equilibrium is  $B<(\vartheta_{M\cap N}-h^0)$ , that is, the excess value  $(\vartheta_{M\cap N}-h^0)$  is used to incentivize contributions. In REPP-R, the excess value has to support the incentives for contribution and the incentives for referrals  $(B+nd\sigma<\vartheta_N-h^0)$ : with the important difference that the excess value is calculated in a larger pool (N in REPP-R instead of  $M\cap N$  in PPR). This means that in scenarios where  $\vartheta_N>\vartheta_{M\cap N}$ , REPP-R can achieve funding for projects which would not have been funded with PPR as long as the referral bonus is upper bounded appropriately.

#### 5. REFERRALS EMBEDDED PPS: REPP-S

REPP-S embeds referrals in PPS [8]. PPS uses a prediction market to determine the refund bonus with the key idea being that contributors are allotted contingent securities [4] each of which pay a unit amount if the project is not funded. The authors set up a binary prediction market with two outcomes: (i) the project is funded (ii) the project is not funded. PPS allots securities for the projectnot-funded outcome to agents who contribute. The number of securities associated with the project-funded outcome is  $0 \quad \forall t \in [0,T]$ . The number of securities allotted to an agent depends on the contribution and timing of his contribution. To determine the number of securities to allot, PPS leverages a complex prediction market [3] created using a cost function  $C: \mathbb{R}^2 \to \mathbb{R}$ . To be used in PPS, a cost function must satisfy the following conditions: (i) Path Independence (ii) Continuous and Differentiable (iii) Information Incorporation (iv) No arbitrage (v) Bounded Loss [3, 8]. Let  $q^t$  denote the total number of securities (associated with project-not-funded outcome) allotted till time t in PPS. The number of securities allotted to agent i if he contributes  $x_i$  at time  $t_i$  is:

$$r_i^{t_i} = C_0^{-1}(x_i + C_0(q^{t_i})) - q^{t_i}$$
 (6)

where  $C_0 : \mathbb{R} \to \mathbb{R}$  is a function derived from C by setting the number of the securities associated with the project-funded outcome to  $0 \quad \forall t \in [0, T]$  [8].

In REPP-S, the project is provisioned only if the collected funds reach the provision point. If the provision point is reached, the contributions are collected and neither the refund bonus nor the referral bonus is paid. If the provision point is not reached, the contributions are refunded and an additional bonus is paid to agents who volunteered to contribute. This bonus consists of two parts (i) a refund bonus and (ii) a referral bonus: both of these are determined by an underlying prediction market. For agent-i, the refund bonus depends only on his contribution and is determined using Equation (6). The referral bonus of agent-i depends on the number of securities awarded to the agents referred by him; which, in turn, depends on their quantum and timing of contributions. The total number of securities allocate to agent i in REPP-S is:

$$\rho_i \triangleq r_i^{t_i} + s(R_{M_i}) \tag{7}$$

 $<sup>^3</sup>$ In Step-3, we show that upper bounding  $\sigma$  ensures that referral incentives do not override the incentives to contribute.

<sup>&</sup>lt;sup>4</sup>In theory, no lower bound on referral bonus is needed since any referral incentive, no matter how small, should incentivize referrals. In practice, a lower bound may depend on the effort required to contribute.

where  $R_{M_i} \triangleq \sum_{j \in M_i} r_j^{t_j}$  is the total number of securities allotted to agents referred by i. We make two key observations (i)  $R_{M_i}$  depends both on the quanta of contributions generated due to agent-i's referrals and the timing of those contributions: the earlier the referred contributions, the higher the referral bonus (ii) the securities associated with the refund bonus are allocated at  $t_i$  as soon as agent-i contributes but the securities associated with the referrals are allocated at T to account for any contributions that may come in due to agent-i's referrals. In REPP-S, agent-i's strategy is  $\psi_i = (x_i, t_i, M_i)$  and he has a utility:

$$u_i(\psi; \theta_i) = \mathcal{I}_{\chi \ge h^0}(\theta_i - x_i) + \mathcal{I}_{\chi < h^0}(\rho_i - x_i)$$
 (8)

Comparing Equation (8) with Equation (3) shows how REPPS differs from PPS due to the securities allocated for referred contributions.

# 5.1 Introducing Referral Bonus in PPS

To understand the impact of introducing referrals in REPP-S, we evaluate the maximum referral bonus that may need to be paid out: this depends on the total number of securities issued which in turn, depends on the cost function of the prediction market, the referral bonus function and the structure of the underlying referral tree. With an analysis similar to the REPP-R case, we can show (see Appendix) that the total number of securities issued is:

$$q_{max} = \sum_{i=1}^{|M \cap N|} \rho_i = \sum_{i=1}^{|M \cap N|} (r_i^{t_i} + s(R_{M_i}))$$

$$< C_0^{-1}(h^0 + C_0(0)) + nd\sigma \qquad (9)$$

A higher  $q_{max}$  means lower liquidity in the underlying prediction market and hence a lower incentive for contribution. In PPS, to ensure that agents contribute and the project gets funded at equilibrium, an agent's unfunded utility must be a monotonically increasing in his contribution. This, in turn, requires that the cost function must be sufficiently liquid [8]. In REPP-S, ensuring that an agent's unfunded utility is monotonically increasing in his contribution requires:

$$\frac{\partial}{\partial x_i} \left( \rho_i - x_i \right) = \frac{\partial}{\partial x_i} \left( r_i^{t_i} + s(R_{M_i}) - x_i \right) > 0 \quad \forall q^{t_i}, \forall x_i < h^0$$

Since  $s(X_{M_i})$  is independent of  $x_i$  and  $r_i^{t_i}$  monotonically decreases with  $q^{t_i}$ , this condition translates to:

$$\frac{\partial r_i^{t_i}}{\partial x_i}|_{q_{max}} = \frac{\partial}{\partial x_i} (C_0^{-1}(x_i + C_0(q_{max})) - q_{max}) > 1 \quad (10)$$

Equation (9) and Equation (10) determine the total bonus the sponsor must offer in REPP-S which is higher than in PPS. The advantage of a higher bonus is an increase in the participant pool and thus a higher likelihood of the project getting funded which in turn reduces the sponsor's risk.

#### **5.2 REPP-S Worst Case Analysis**

Since the referral bonus depends on the referral tree structure, we analyze two possible worst case scenarios under Assumption-3.

Case-1: The provision point is met by the smallest allowed contributions  $(\delta)$  and each of these contributions is due to a referral. Thus, the provision point  $(h^0)$  is achieved by n contributions of  $\delta = \frac{h^0}{n}$  each. Figure 6(b) shows such an example. The total number of securities issued is  $\sum_{i=1}^{n} \rho_i =$ 

 $\sum_{i=1}^{n} (r_i^{t_i} + s(R_{M_i}))$  which can be expressed in terms of the cost function used in the prediction market and the RBF as:

$$\sum_{i=0}^{n-1} \left( C_0^{-1}(\delta + C_0(i\delta)) + d \times s(C_0^{-1}(\delta + C_0(i\delta))) \right) =$$

$$C_0^{-1}(h^0 + C_0(0)) + d \times \sum_{i=0}^{n-1} s(C_0^{-1}(\delta + C_0(j\delta))))$$

where the first term follows since the cost function used in the prediction market is path independent [8]. Since the RBF and cost function are monotonically increasing:

$$d \times \sum_{j=0}^{n-1} s(C_0^{-1}(\delta + C_0(j\delta)))) \le nd \times s(C_0^{-1}(\delta + C_0(0))))$$

RBF-Condition-3 ensures that  $nd \times s(C_0^{-1}(\delta + C_0(0)))) < nd\sigma$ , so:

$$\sum_{i=0}^{n-1} \left( C_0^{-1} (\delta + C_0(i\delta)) + d \times s(C_0^{-1} (\delta + C_0(i\delta))) \right) < C_0^{-1} (h^0 + C_0(0)) + nd\sigma$$

Case-2: The provision point is met by the smallest allowed contributions ( $\delta$ ) and all the contributions are referred by a single agent. Figure 6(c) shows such an example. The total number of securities issued is:

$$\sum_{i=0}^{n-1} \left( C_0^{-1}(\delta + C_0(i\delta)) \right) + d \times s \left( \sum_{i=0}^{n-1} C_0^{-1}(\delta + C_0(i\delta)) \right) \le C_0^{-1}(h^0 + C_0(0)) + d\sigma$$

Which of the two cases is applicable in a given scenario depends on the RBF. Specifically, Case-1 applies when RBF-CONDITION-3 ensures that the RBF is a concave function so that  $\sum_{i=0}^{n-1} \left(s(C_0^{-1}(\delta+C_0(i\delta)))\right) > s\left(\sum_{i=0}^{n-1} C_0^{-1}(\delta+C_0(i\delta))\right)$  and thus the worst case is Case-1.

#### 5.3 Equilibrium Analysis of REPP-S

REPP-S induce a game among the agents  $\{1,2,\ldots,n\}$ . With  $\psi_i$ s being agents' strategies and  $u_i$ s as their utilities. For a sequential setting, we define Sub-Game Perfect Equilibrium (SGPE). Let  $H^t$  be the history of the game till time t, that contains the agents' arrivals and their contributions, then we define:

**Definition 4.** (Sub-game Perfect Equilibrium) A strategy profile  $\psi^* = (\psi_1^*, \dots, \psi_n^*)$  is said to be a sub-game perfect equilibrium if  $\forall i, \forall \theta_i$ 

$$u_i(\psi_i^*, \psi_{-i|H^{a_i}}^*; \theta_i) \geq u_i(\tilde{\psi}_i, \psi_{-i|H^{a_i}}^*; \theta_i) \quad \forall \tilde{\psi}_i, \forall H^t$$

where  $\psi^*_{-i|H^{a_i}}$  indicates that the agents who arrive after  $a_i$  follow the strategy specified in  $\psi^*_{-i}$ .

**Theorem 3.** Let  $C_0$  be an appropriate cost function and let s() be a RBF that satisfies RBF-CONDITIONS 1-3. If REPP-S is used for crowdfunding a project with provision point  $h^0$  in a social network of n agents with diameter d and if  $\sigma < \frac{\vartheta_N - C_0^{-1}(h^0 + C_0(0))}{nd}$ , then the strategies in the set  $\left\{ (\psi_i^* = \{x_i^*, a_i, N_i\}) : x_i^* \leq \min(0, (C_0(\theta_i - \sigma + q^{a_i}) - C_0(q^{a_i}))) \text{ if } h^{a_i} > 0, \text{ otherwise } x_i^* = 0; \chi = h^0 \right\}$  are sub-game perfect equilibria.

*Proof.* We claim in Step 0 that it is a (weakly) dominant strategy for all agents to refer so  $M \cap N = N$ . In Step 1, we show that, at equilibrium,  $\chi = h^0$ . In Step 2, we characterize the equilibria strategy of agent-*i*. Step 3 proves the upper bound on  $\sigma$ . We show that these equilibria are sub-game perfect in Step 4.

Step 0: This is similar to Step 0 of the proof of Theorem 2. Step 1: In equilibrium,  $\chi > h^0$  cannot hold since the requester stops collecting the funds at  $\chi = h^0$ . Since, in REPP-S the unfunded utility always increases with contribution (See Equation (10)) and  $\vartheta_N > (nd\sigma + C_0^{-1}(h^0 + C_0(0))) > h^0$ ,  $\chi < h^0$  mean that there is at least one agent who can increase his unfunded utility by contributing more and hence at equilibrium  $\chi = h^0$ .

Step 2: Due to ASSUMPTION-2, agents do not have any bias in believing whether the project will be funded, other than the contributions. From Step 1, the contributions would be such that the project is funded in equilibrium. Thus, at equilibrium, an agent will contribute such that his funded utility is no less than the highest possible unfunded utility. That is,  $\rho_i^* - x_i^* \leq \theta_i - x_i^*$  or  $\rho_i^* \leq \theta_i$ . Using Equation (6) and Equation (7), we get

$$C_0^{-1}(x_i^* + C_0(q^{t_i})) - q^{t_i} \le \theta_i - s(R_{M_i}^*)$$
 (11)

or equivalently

$$x_i^* \leq \left( C_0 \left( \theta_i - s(R_{M_i}^*) + q^{t_i} \right) - C_0(q^{t_i}) \right)$$

$$\leq \left( C_0 \left( \theta_i - \sigma + q^{t_i} \right) - C_0(q^{t_i}) \right) \tag{12}$$

where the last inequality follows from RBF-CONDITION-3 since  $s(R_{M_i}) \leq \sigma \quad \forall i$ . Since negative contributions (withdrawals) are not allowed, a negative equilibrium contribution means that an agent will refer but not contribute. Now, note that (i) the RHS of Equation (12) is a monotonically decreasing function of  $q^{t_i^*}$  and (ii)  $q^t$ , the number of securities allotted by the market at time t, is a monotonically non-decreasing function of t. Thus, an agent with value  $\theta_i$  minimizes the RHS at  $t_i^* = a_i$ , that is, he contributes as soon as he arrives. Thus,  $t_i^* = a_i$ . Intuitively, if an agent delays his contribution, to be indifferent between funded and unfunded utility, the agent needs to contribute more.

Step 3: Summing up  $(\rho_i^* - x_i^* \le \theta_i - x_i^*)$  for all agents leads to the condition  $\sum_{i=1}^n \rho_i^* \le \vartheta_N$ . Using the bound on  $\sum_{i=1}^n \rho_i$  from Equation (11), we get

$$\sigma < \frac{\vartheta_N - C_0^{-1}(h^0 + C_0(0))}{nd} \tag{13}$$

Step 4: These equilibria, specified as a function of the aggre-gate history  $(h^{a_i})$ , are also sub-game perfect (See Appendix for definition). Consider agent j who arrives last at  $a_j$ . If  $h^{a_j} = 0$ , then his best strategy is  $x_j^* = 0$ . If  $h^{a_j} > 0$ , irrespective of the history of the contributions and  $h^{a_j}$ , his funded and unfunded utility are the same at  $x_j^*$ , defined in the theorem and still it is best response for j to follow the equilibrium strategy. With backward induction, by similar reasoning, it is best response for every agent to follow the equilibrium strategy, irrespective of the history, as long as others follow the equilibrium strategy. Further, no agent has an incentive to delay his contribution either (Assumption-2 and cost of securities never decreases in REPP-S). Thus, these equilibria are sub-game perfect.

Mech.	Equilibrium Contribution	Social Desirability
PPR	$\frac{\theta_i}{1+\frac{B}{h^0}}$	$(M \cap N, h^0 + B)$
REPP-R	$\min\left(0, \frac{\theta_i - \sigma}{1 + \frac{B}{h^0}}\right)$	$(N, h^0 + B + nd\sigma))$
PPS	$C_0(\theta_i + q^{a_i}) - C_0(q^{a_i})$	$(M \cap N, C_0^{-1}(h^0 + C_0(0)))$
REPP-S	$\min(0, (C_0(\theta_i - \sigma + q^{a_i}) - C_0(q^{a_i})))$	$(N, (C_0^{-1}(h^0 + C_0(0)) + nd\sigma))$
LMSR- PPS	$b \ln \left( \frac{1 + \exp\left(\frac{\theta_i + q^{a_i}}{b}\right)}{1 + \exp\left(\frac{q^{a_i}}{b}\right)} \right)$	$(M \cap N, h^0 + b \ln 2)$
LMSR- REPP-S	$\min\left(0, b \ln\left(\frac{1 + \exp\left(\frac{\theta_i - \sigma + q^{a_i}}{b}\right)}{1 + \exp\left(\frac{q^{a_i}}{b}\right)}\right)\right)$	$(N, h^0 + b \ln 2 + n d\sigma)$

Table 2: Key Results

In PPS, the condition for equilibrium is  $\vartheta_{M\cap N} < C_0^{-1}(h^0 +$  $C_0(0)$ ) and the excess value is used to sponsor a prediction market which issues securities for contributions. In REPP-S, the excess value has to support the incentive for contribution and the incentives for referrals but the excess value is calculated in a larger pool too (N in REPP-S instead of  $M \cap N$ in PPS). The referral incentives can be either carved out of the same budget (lower liquidity in the prediction market) or can be paid out from additional budget (increase in the sponsor's budget). Comparing REPPM with the corresponding PPM (Table 2) shows that REPPM increases the pool of agents who can contribute, at the cost of increasing the threshold of social desirability. Thus, they are well suited in scenarios where the increase in the participant pool can significantly outweigh the increase in threshold as for example on web based civic crowdfunding platforms, where the successful funding of a public project requires a significant effort to attract contributors and funds. We note that PPS is a class of mechanisms. One instance of PPS is (Logarithmic Market Scoring Rule) LMSR-PPS. In LMSR-REPPS, it can be shown that the equilibrium contribution of agent iwith value  $\theta_i$  who arrives at  $a_i$  and refers  $M_i$  agents is :

$$x_i^* \le b \ln \left( 1 + \exp \left( \frac{\theta_i - \sigma + q_0^{a_i}}{b} \right) \right) - b \ln \left( 1 + \exp \left( \frac{q_0^{a_i}}{b} \right) \right)$$

# 6. CONCLUSION

We considered civic crowdfunding, formalized the notion of social desirability of a public project, and proposed Referral-Embedded Provision Point Mechanisms (REPPM), a class of mechanisms that incentivize agents to contribute and refer other agents to contribute towards a crowdfunded project. REPPM achieve an equilibrium in which the project gets funded if it is socially desirable among the agent population. REPPM solves two problems: (i) agents do not free ride (every agent's equilibrium strategy is to contribute in proportion to his true value for the project) and (ii) information about the crowdfunding effort diffuses in the social network so that agents who have value for the project have an opportunity to contribute. REPPM achieve this with a higher budget that a sponsor must furnish. However, since neither the referral nor the refund bonus needs to be paid out at equilibrium, finding a sponsor who offers these incentives is more likely. With these advantages, our mechanisms can significantly improve the success rate of civic crowdfunding.

#### REFERENCES

- [1] Spacehive, 2015. Available online at http://www.spacehive.com.
- [2] Z. Abbassi and V. Misra. Multi-level revenue sharing for viral marketing. In *Proceedings of ACM NetEcon* 2011, June 2011.
- [3] J. Abernethy, Y. Chen, and J. W. Vaughan. Efficient market making via convex optimization, and a connection to online learning. ACM Transactions on Economics and Computation, 1(2):12, 2013.
- [4] K. J. Arrow. The role of securities in the optimal allocation of risk-bearing. *The Review of Economic Studies*, 31(2):91–96, 1964.
- [5] D. Arthur, R. Motwani, A. Sharma, and Y. Xu. Pricing strategies for viral marketing on social networks. In *Internet and Network Economics*, pages 101–112. Springer, 2009.
- [6] M. Bagnoli and B. L. Lipman. Provision of public goods: Fully implementing the core through private contributions. The Review of Economic Studies, 56(4):583–601, 1989.
- [7] E. R. Brubaker. Free ride, free revelation, or golden rule? The Journal of Law & Economics, 18(1):147–161, 1975.
- [8] P. Chandra, S. Gujar, and Y. Narahari. Crowdfunding public projects with provision point: A prediction market approach. In In Proceedings of the 22nd European Conference on Artificial Intelligence, 2016.
- [9] P. Chandra, S. Gujar, and Y. Narahari. Crowdsourced referral auctions. In In Proceedings of the 22nd European Conference on Artificial Intelligence, 2016.
- [10] Y. Chen. Incentive-compatible mechanisms for pure public goods: a survey of experimental research. The Handbook of Experimental Economics Results, Amsterdam: Elsevier Press, forthcoming, 1999.
- [11] citizinvestor.com. citizinvestor, 2015. Available online at http://www.citizinvestor.com.
- [12] D. Dixit and Y. Narahari. Quality concious and truthful query incentive networks. In 5th Workshop on Internet and Network Economics, WINE, pages 386–397, 2009.
- [13] F. A. Drucker and L. K. Fleischer. Simpler sybil-proof mechanisms for multi-level marketing. In *Proceedings* of the 13th ACM conference on Electronic commerce,

- pages 441-458. ACM, 2012.
- [14] Y. Emek, R. Karidi, M. Tennenholtz, and A. Zohar. Mechanisms for multi-level marketing. In *Proceedings* of the 12th ACM conference on Electronic commerce, pages 209–218. ACM, 2011.
- [15] T. Groves and J. Ledyard. Optimal allocation of public goods: A solution to the" free rider" problem. *Econometrica: Journal of the Econometric Society*, pages 783–809, 1977.
- [16] P. J. Healy. Learning dynamics for mechanism design: An experimental comparison of public goods mechanisms. *Journal of Economic Theory*, 129(1):114–149, 2006.
- [17] J. Kleinberg and P. Raghavan. Query incentive networks. In Foundations of Computer Science, 2005. FOCS 2005. 46th Annual IEEE Symposium on, pages 132–141. IEEE, 2005.
- [18] I. Lobel, E. Sadler, and L. R. Varshney. Customer referral incentives and social media. In *Proceedings of* the Sixteenth ACM Conference on Economics and Computation, pages 451–451. ACM, 2015.
- [19] L. M. Marx and S. A. Matthews. Dynamic voluntary contribution to a public project. *The Review of Economic Studies*, 67(2):327–358, 2000.
- [20] J. Morgan. Financing public goods by means of lotteries. The Review of Economic Studies, 67(4):761–784, 2000.
- [21] S. Nath, P. Dayama, D. Garg, Y. Narahari, and J. Zou. Mechanism design for time critical and cost critical task execution via crowdsourcing. In *Internet* and network economics, pages 212–226. Springer, 2012.
- [22] neighbourly.com. neighbourly, 2015. Available online at http://www.neighbourly.com.
- [23] G. Pickard, W. Pan, I. Rahwan, M. Cebrian, R. Crane, A. Madan, and A. Pentland. Time-critical social mobilization. *Science*, 334(6055):509–512, 2011.
- [24] D. Schmidtz. The Limits of Government (Boulder. Westview Press, 1991.
- [25] A. Tabarrok. The private provision of public goods via dominant assurance contracts. *Public Choice*, 96(3-4):345–362, 1998.
- [26] R. Zubrickas. The provision point mechanism with refund bonuses. *Journal of Public Economics*, 120:231–234, 2014.